TG40



EPA Certified / Stationary Emergency

63

3

OUTPUT POWER OPTIONS			Natural Gas STANDBY RATING		LP Vapor STANDBY RATING		sKVA		
Make	Voltage	Alternator	Phase	Hertz	kW/kVA	Amps	kW/kVA	Amps	30% Voltage Dip
Stamford	600	UCI224D17	3	60	40/50	48	40/50	48	195
	277/480	UCI224D311	3	60	40/50	60	40/50	60	182
	120/208	UCI224D311	3	60	40/50	139	40/50	139	136
	120/240	UCI224D311	3	60	40/50	120	40/50	120	136
	120/240	UCI224D311	1	60	40/40	167	40/40	167	96
Marathon	600	361PSL1632	3	60	40/50	48	40/50	48	154
	277/480	361CSL1600	3	60	40/50	60	40/50	60	154
	120/208	361CSL1600	3	60	40/50	139	40/50	139	116
	120/240	361CSL1600	3	60	40/50	120	40/50	120	116
	120/240	361CSL1600	1	60	39/39	163	39/39	163	53
	120/240	361PSL1613	1	60	40/40	167	40/40	167	128
Marathon	277/480	361CSL1601	3	60	40/50	60	40/50	60	189
	120/208	361CSL1601	3	60	40/50	139	40/50	139	142
	120/240	361CSL1601	3	60	40/50	120	40/50	120	142
	120/240	361CSL1601	1	60	40/40	167	40/40	167	63

-

(TAYLOF POWER SYSTEM



Engine Data

Manufacturer	PSI	
Model	4.3L	
Aspiration	Natural Aspiration	
Arrangement	V-6, 4-Cycle	
Firing Order	1-6-5-4-3-2	
Displacement: L (in.³)	4.3 (262.0)	
Bore: mm (in.)	101.60 (4.00)	
Stroke: mm (in.)	88.0 (3.48)	
Compression Ratio	9.5:1	
Gross Horsepower: Natural Gas	66.45	
LP Vapor	71.39	
Rated RPM	1800	
Governor	Isochronous	
Speed Regulation	±0.50%	

Engine Liquid Capacity

Oil System: qt. (L)	4.50 (4.25)
Cooling Capacity: gal (L)	1.92 (7.30)

Engine Electrical

Electric Volts: DC	12		
Cold Cranking Amps	650		
Battery(s) Required	1		

Fuel System

Fuel Supply Size:	Natural Gas	1.25" NPT
	LP Vapor	1.25" NPT
Supply Pressure: i	7-11 (1.74-2.74)	

Air Requirements

Air Filter(s) Type	Dry	
Combustion Air Flow: CFM (m ³ /min)	112.10 (3.17)	
Maximum Air Intake Restriction		
Clean: in. H₂O (kPa)	3.00 (1.49)	
Dirty: in. H₂O (kPa)	13.00 (3.24)	
Radiator Air Flow: CFM (m³/min)	5,000 (142)	

Exhaust System

Gas Temperature: °F (°C)	1200 (649)
Gas Flow: CFM (m³/min)	361.9 (10.3)
Max Back Pressure: in. H₂O (kPa)	40.9 (10.2)
Exhaust Outlet Size: in. (mm)	3.0 (76.0)

Filters and Quantity

Air Cleaner Quantity	1
Oil Filter(s) Quantity	1

Fuel Consumption - Natural Gas

At 100% of Power Rating: CFH (m³/hr)	584 (16.5)
At 75% of Power Rating: CFH (m³/hr)	486 (13.8)
At 50% of Power Rating: CFH (m³/hr)	360 (10.2)
At 25% of Power Rating: CFH (m³/hr)	272 (7.7)

Fuel Consumption - LP Vapor

At 100% of Power Rating: CFH (m³/hr)	242 (6.9)
At 75% of Power Rating: CFH (m³/hr)	191 (5.4)
At 50% of Power Rating: CFH (m³/hr)	141 (4.0)
At 25% of Power Rating: CFH (m³/hr)	101 (2.9)

GENERAL GUIDELINES FOR DERATION: Altitude: Derate 0.5% per 100m (328 ft.) Elevation above 1000m (3279 ft.) Temperature: Derate 1.0% per 10°C (18°F) temperature above 25°C (77°F)

RATINGS: All three-phase units are rated at 0.8 power factor. All single-phase units are rated at 1.0 power factor.

125° RATINGS: 125° apply to installations served by a reliable utility source. The standby rating is applicable to varying loads for the duration of a power outage. There is no overload capability for this rating. Ratings are in accordance with ISO-3046/1, BS 5514, AS 2789, and DIN 6271.For limited running time and base load ratings consult the factory. The generator set manufacturer reserves the right to change the design or specifications without notice and without any obligation or liability whatsoever.



Alternator Data

Manufacturer	Stamford		
Туре	PMG		
Insulation Class	NEMA H		
Temperature Rise	125°C Standby		
Hertz	60		
RPM	1800		
Amortisseur Windings	Full		
CFM Cooling Required	595		
Voltage Regulator	MX341 MX321		
Sensing	Single Phase Three Phas		
Voltage Regulation	1.0%	0.50%	

Alternator Data

Manufacturer	Marathon			
Туре	PN	PMG		
Insulation Class	NEN	NEMA N		
Temperature Rise	125°C \$	125°C Standby		
Hertz	6	60		
RPM	1800			
Amortisseur Windings	Full			
CFM Cooling Required	700			
Voltage Regulator	DVR2400 PM500			
Sensing	Three Phase	Three Phase		
Voltage Regulation	0.25%	0.25%		

Control Panels



DeepSea 7310 MKII Simultaneous Use of RS232 & RS485 Modbus RTU Support Fully Configurable Using USB, RS232 & RS485 IP65 Rating 6 Programmable Inputs & 8 Outputs UL & cUL Listed and CE Certified



Basler DGC2020 SAE J1939 Engine ECU Communications 4 Programmable Inputs & 10 Outputs Modbus Communications With RS485 UL Recognized, CSA & CE Certified IP 54 Front Panel Rating NFPA 110 Level 1 Compatible Manual Override Keyswitch DGC2020HD Variant Available



Taylor Analog

Automatic CANBUS Engine Control Gauge Zeroing on Shutdown Auto-Off-Manual Control Switch Oil Pressure, Water Temperature, Battery Voltage and RPM Gauges AC Voltage, Frequency, Percent of Load, and Run-Time Metering LED Status Lights

Features

- BS EN 60034, BS5000, VDE 0530, NEMA MG1-32, IEC34, CSA C22.2-100, and AS1359 complaint
- IP23 enclosure
- Dynamically balanced to exceed BS6861:Part 1 Grade 2.5 vibration standard
- Quality assurance to BS EN ISO 9001
- Self-ventilated and Drip proof construction
- Two-thirds pitch stator and skewed rotor
- · Heavy duty bearings
- · Fully guarded
- Overexcitation protection
- Under frequency protection
- Analog input
- Overvoltage protection
- Paralleling compatible

Features

- NEMA MG1-32, BS5000, and IEC 34-1 compliant; CE & CSA Certified and UL Listed
 Self-ventilated and drip proof construction
- Two-thirds pitch stator and skewed rotor
- Wet wound, epoxied field windings
- Designed to withstand overspeeds of up to 125%
- Hybrid analog/digital voltage regulator
- Under frequency protection
- Under frequency indication light
- · Less than one cycle response time
- Over excitation protection
- Over excitation indication light
- Easy access front-panel adjustments
- Over voltage protection shutdown



standard features and options

Standard Features:

Generator Strip Heater

Spring Isolators

Line Circuit Breaker

Warranty

2 Year	Standard
5 Year	Comprehensive

Vibration Isolators Oil Drain Valve with Extension Coolant Drain Kit High Ambient Unit Mounted Radiator

Heavy Duty Steel Base

Battery Charger Block Heater Factory Powder Coating Factory Load Test Owner's Manual

Controller Options

Miscellaneous Options:

DGC2020HD Controller

Fiber Optic Ethernet (DGC2020HD)

RS-232 Port & Generator Protection (DGC2020)

Flush or Surface Mount Remote Annunciator

Remote Mount Break Glass E-Stop Switch

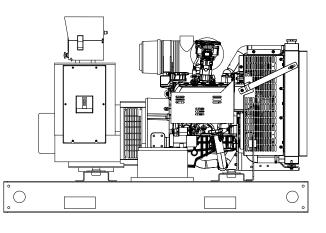
Open Unit

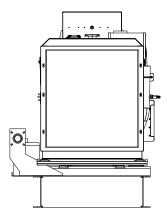
Options:

- Radiator Duct Flange
- Flex Exhaust
- Critical Silencer

Overall Size: 78"L x 36"W x 50"H Approximate Weight: xxxx lbs.

Note: Dimensions and weights reflect standard open unit with no options and are subject to change.





Pad Type Battery Heater

Battery Heater Blanket

Oil Pan Heater

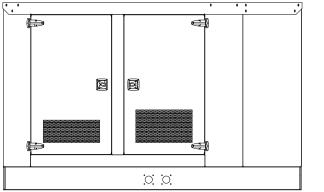
Standard Enclosed Unit

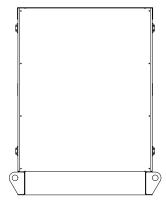
Options:

- Sound Attenuated Enclosure
- Load Center, Lights & GFI Receptacle

Overall Size: 102"L x 52"W x 64"H Approximate Weight: 2,200 lbs.

Note: Dimensions and weights reflect standard enclosed unit with no options and are subject to change.





Note: The above drawings are provided for reference only and should not be used for planning installation. Contact your local distributor for more information.