





### **EPA Certified / Stationary Emergency**

OUTPUT POWER OPTIONS			Natural Gas STANDBY RATING		LP Vapor STANDBY RATING		sKVA		
Make	Voltage	Alternator	Phase	Hertz	kW/kVA	Amps	kW/kVA	Amps	30% Voltage Dip
Stamford	600	S4L1S-E4-17	3	60	300/375	361	160/200	193	1135
	277/480	S4L1D-E41-311	3	60	300/375	452	160/200	241	1150
	120/208	S4L1D-E41-311	3	60	300/375	1042	160/200	556	855
	120/240	S4L1D-E41-311	3	60	300/375	903	160/200	482	855
Marathon	600	432PSL6246	3	60	300/375	361	160/200	193	1380
	277/480	433CSL6216	3	60	300/375	452	160/200	241	1424
	120/208	433CSL6216	3	60	300/375	1042	160/200	556	1069
	120/240	433CSL6216	3	60	300/375	903	160/200	482	1069
	120/240	433CSL6216	1	60	241/241	1004	160/160	667	430
Marathon	277/480	433CSL6220	3	60	300/375	452	160/200	241	1424
	120/208	433CSL6220	3	60	300/375	1042	160/200	556	1069
	120/240	433CSL6220	3	60	300/375	903	160/200	482	1069
	120/240	433CSL6220	1	60	241/241	1004	160/160	667	430
	120/240	431CSL6208	3	60	200/250	602	130/163	391	522
	120/240	431CSL6208	1	60	166/166	692	130/130	542	185



# application and engineering data

## **Engine Data**

Manufacturer	PSI		
Model	14.6L HO		
Aspiration	Turbocharged		
Arrangement	V-8, 4-Cycle		
Firing Order		1-5-7-2-6-3-4-8	
Displacement: L (i	n.³)	14.62 (892)	
Bore: mm (in.)	128.00 (5.04)		
Stroke: mm (in.)	142.00 (5.59)		
Compression Rati	10.5:1		
Gross Horsepowe	536 322		
BMEP: psi (kPa) Natural Gas LP Vapor		256.00 (1765.06) 159.00 (1096.27)	
Rated RPM	1800		
Governor	Isochronous		
Speed Regulation	±0.50%		

### Engine Liquid Capacity

Oil System: qt. (L)	29.6 (28.0)	
Cooling Capacity: gal (L)	31.6 (119.6)	

### **Engine Electrical**

Electric Volts: DC	24	
Cold Cranking Amps	1100	
Battery(s) Required	2	

### **Fuel System**

Fuel Supply Size:	Natural Gas	3.00" NPT
	LP Vapor	3.00" NPT
Supply Pressure: i	7-11 (1.74-2.74)	

### **Air Requirements**

Air Filter(s) Type	Dry	
Combustion Air Flow: CFM (m <sup>3</sup> /min)	635 (18)	
Maximum Air Intake Restriction		
Clean: in. H₂O (kPa)	3.00 (1.24)	
Dirty: in. H₂O (kPa)	15.00 (3.74)	
Radiator Air Flow: CFM (m³/min)	29,970 (849)	

### **Exhaust System**

Gas Temperature: °F (°C)	1030 (554)
Gas Flow: CFM (m³/min)	2038 (58)
Max Back Pressure: in. H₂O (kPa)	40.9 (10.2)

### **Filters and Quantity**

Air Cleaner Quantity	1
Oil Filter(s) Quantity	1

### **Fuel Consumption - Natural Gas**

At 100% of Power Rating: CFH (m³/hr)	3172.0 (89.8)
At 75% of Power Rating: CFH (m³/hr)	N/A
At 50% of Power Rating: CFH (m³/hr)	N/A
At 25% of Power Rating: CFH (m³/hr)	N/A

## **Fuel Consumption - LP Vapor**

At 100% of Power Rating: CFH (m³/hr)	926.0 (26.2)
At 75% of Power Rating: CFH (m³/hr)	N/A
At 50% of Power Rating: CFH (m³/hr)	N/A
At 25% of Power Rating: CFH (m³/hr)	N/A

GENERAL GUIDELINES FOR DERATION: Altitude: Derate 0.5% per 100m (328 ft.) Elevation above 1000m (3279 ft.) Temperature: Derate 1.0% per 10°C (18°F) temperature above 25°C (77°F)

**RATINGS:** All three-phase units are rated at 0.8 power factor. All single-phase units are rated at 1.0 power factor.

**125° RATINGS:** 125° apply to installations served by a reliable utility source. The standby rating is applicable to varying loads for the duration of a power outage. There is no overload capability for this rating. Ratings are in accordance with ISO-3046/1, BS 5514, AS 2789, and DIN 6271.For limited running time and base load ratings consult the factory. The generator set manufacturer reserves the right to change the design or specifications without notice and without any obligation or liability whatsoever.



### **Alternator Data**

Manufacturer	Stamford		
Туре	PMG		
Insulation Class	NEMA H		
Temperature Rise	125°C Standby		
Hertz	60		
RPM	1800		
Amortisseur Windings	Full		
CFM Cooling Required 2100		00	
Voltage Regulator	MX341 MX321		
Sensing	Single Phase Three Phase		
Voltage Regulation	1.0%	0.50%	

### **Alternator Data**

Manufacturer	Marathon			
Туре	PN	PMG		
Insulation Class	NEN	NEMA N		
Temperature Rise	125°C \$	125°C Standby		
Hertz	6	60		
RPM	1800			
Amortisseur Windings	Full			
CFM Cooling Required	880			
Voltage Regulator	DVR2400 PM500			
Sensing	Three Phase Three Ph			
Voltage Regulation	0.25%	0.25%		

## **Control Panels**



DeepSea 7310 MKII Simultaneous Use of RS232 & RS485 Modbus RTU Support Fully Configurable Using USB, RS232 & RS485 IP65 Rating 6 Programmable Inputs & 8 Outputs UL & cUL Listed and CE Certified



Basler DGC2020 SAE J1939 Engine ECU Communications 4 Programmable Inputs & 10 Outputs Modbus Communications With RS485 UL Recognized, CSA & CE Certified IP 54 Front Panel Rating NFPA 110 Level 1 Compatible Manual Override Keyswitch DGC2020HD Variant Available

#### Features

- BS EN 60034, BS5000, VDE 0530, NEMA MG1-32, IEC34, CSA C22.2-100, and AS1359 complaint
- IP23 enclosure
- Dynamically balanced to exceed BS6861:Part 1 Grade 2.5 vibration standard
- Quality assurance to BS EN ISO 9001
- Self-ventilated and Drip proof construction
- · Two-thirds pitch stator and skewed rotor
- · Heavy duty bearings
- Fully guarded
- Overexcitation protection
- Under frequency protection
- Analog input
- Overvoltage protection
- Paralleling compatible

### **Features**

- NEMA MG1-32, BS5000, and IEC 34-1 compliant; CE & CSA Certified and UL Listed
  Self-ventilated and drip proof construction
  Two-thirds pitch stator and skewed rotor
- Wet wound, epoxied field windings
- Designed to withstand overspeeds of up to 125%
- · Hybrid analog/digital voltage regulator
- Under frequency protection
- Under frequency indication light
- · Less than one cycle response time
- Over excitation protection
- Over excitation indication light
- Easy access front-panel adjustments
- Over voltage protection shutdown



**Taylor Analog** 

Automatic CANBUS Engine Control Gauge Zeroing on Shutdown Auto-Off-Manual Control Switch Oil Pressure, Water Temperature, Battery Voltage and RPM Gauges AC Voltage, Frequency, Percent of Load, and Run-Time Metering LED Status Lights



## standard features and options

## **Standard Features:**

**Generator Strip Heater** 

Spring Isolators

Line Circuit Breaker

Warranty

2 Year Si	tandard
5 Year C	omprehensive

Heavy Duty Steel Base Vibration Isolators Oil Drain Valve with Extension Coolant Drain Kit High Ambient Unit Mounted Radiator Battery Charger Block Heater Factory Powder Coating Factory Load Test Owner's Manual

**Miscellaneous Options:** 

## **Controller Options**

### DGC2020HD Controller

Fiber Optic Ethernet (DGC2020HD)

RS-232 Port & Generator Protection (DGC2020)

Flush or Surface Mount Remote Annunciator

Remote Mount Break Glass E-Stop Switch

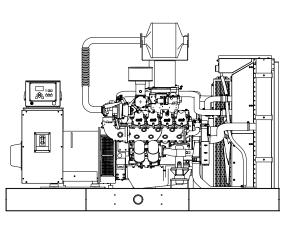
## Open Unit

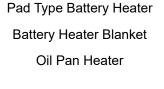
### Options:

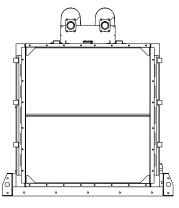
- Radiator Duct Flange
- Flex Exhaust
- Critical Silencer

Overall Size: 120"L x 75"W x 82"H Approximate Weight: 8,900 lbs.

Note: Dimensions and weights reflect standard open unit with no options and are subject to change.







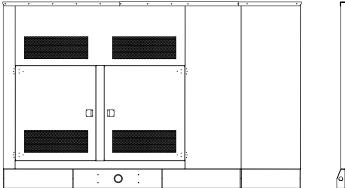
## Standard Enclosed Unit

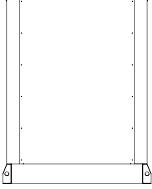
### Options:

- Sound Attenuated Enclosure
- Load Center, Lights & GFI Receptacle

Overall Size: 150"L x 75"W x 102"H Approximate Weight: 10,900 lbs.

Note: Dimensions and weights reflect standard enclosed unit with no options and are subject to change.





*Note: The above drawings are provided for reference only and should not be used for planning installation. Contact your local distributor for more information.*