# **TG150**





**EPA Certified / Stationary Emergency** 

OUTPUT POWER OPTIONS			Natural Gas STANDBY RATING		LP Vapor STANDBY RATING		s <b>KVA</b>		
Make	Voltage	Alternator	Phase	Hertz	kW/kVA	Amps	kW/kVA	Amps	30% Voltage Dip
Stamford	600	UCI274G17	3	60	150/188	181	137/171	165	800
	277/480	UCI274G311	3	60	150/188	226	137/171	206	730
	120/208	UCI274G311	3	60	150/188	521	137/171	476	575
	120/240	UCI274G311	3	60	150/188	452	137/171	412	575
	120/240	UCI274G311	1	60	123/123	513	123/123	513	383
	120/240	UCI274G06	1	60	150/150	625	137/137	571	510
Marathon	600	431PSL6240	3	60	150/188	181	137/171	165	455
	277/480	431CSL6202	3	60	150/188	226	137/171	206	455
	120/208	431CSL6202	3	60	150/188	521	137/171	476	340
	120/240	431CSL6202	3	60	150/188	452	137/171	412	340
	120/240	431CSL6202	1	60	121/121	504	121/121	504	108
	120/240	431PSL6224	1	60	150/150	625	137/137	571	195
Marathon	277/480	431CSL6204	3	60	150/188	226	139/174	209	519
	120/208	431CSL6204	3	60	150/188	521	139/174	483	390
	120/240	431CSL6204	3	60	150/188	452	139/174	418	390
	120/240	431CSL6204	1	60	135/135	563	135/135	563	136



**Engine Data** 

Manufacturer	PSI	
Model	8.8L	
Aspiration	Turbocharged	
Arrangement	V-8, 4-Cycle	
Firing Order	1-8-7-2-6-5-4-3	
Displacement: L (in.³)	8.8 (535.0)	
Bore: mm (in.)	110.5 (4.35)	
Stroke: mm (in.)	114.3 (4.5)	
Compression Ratio	10.1:1	
Gross Horsepower: Natural Gas	261.5	
LP Vapor	230.1	
Rated RPM	1800	
Governor	Isochronous	
Speed Regulation	±0.50%	

**Engine Liquid Capacity** 

Oil System: qt. (L)	7.57 (8.00)
Cooling Capacity: gal (L)	3.62 (13.7)

# **Engine Electrical**

Electric Volts: DC	12		
Cold Cranking Amps	650		
Battery(s) Required	1		

## **Fuel System**

Fuel Supply Size:	Natural Gas	1.25" NPT
	LP Vapor	1.25" NPT
Supply Pressure: in. H₂O (kPa)		7-11 (1.74-2.74)

# **Air Requirements**

Air Filter(s) Type	Dry	
Combustion Air Flow: CFM (m³/min)	364.6 (10.3)	
Maximum Air Intake Restriction		
Clean: in. H₂O (kPa)	3.00 (1.49)	
Dirty: in. H₂O (kPa)	13.00 (3.24)	
Radiator Air Flow: CFM (m³/min)	12,000 (340)	

# **Exhaust System**

Gas Temperature: °F (°C)	1200 (649)
Gas Flow: CFM (m³/min)	1177.5 (33.3)
Max Back Pressure: in. H₂O (kPa)	40.9 (10.2)

# **Filters and Quantity**

Air Cleaner Quantity	1
Oil Filter(s) Quantity	1

# **Fuel Consumption - Natural Gas**

At 100% of Power Rating: CFH (m³/hr)	1965 (55.7)
At 75% of Power Rating: CFH (m³/hr)	1529 (43.3)
At 50% of Power Rating: CFH (m³/hr)	1102 (31.2)
At 25% of Power Rating: CFH (m³/hr)	688 (19.5)

# **Fuel Consumption - LP Vapor**

At 100% of Power Rating: CFH (m³/hr)	713 (20.2)
At 75% of Power Rating: CFH (m³/hr)	547 (15.5)
At 50% of Power Rating: CFH (m³/hr)	399 (11.3)
At 25% of Power Rating: CFH (m³/hr)	254 (7.2)

GENERAL GUIDELINES FOR DERATION: Altitude: Derate 0.5% per 100m (328 ft.) Elevation above 1000m (3279 ft.) Temperature: Derate 1.0% per 10°C (18°F) temperature above 25°C (77°F)

RATINGS: All three-phase units are rated at 0.8 power factor. All single-phase units are rated at 1.0 power factor.

125° RATINGS: 125° apply to installations served by a reliable utility source. The standby rating is applicable to varying loads for the duration of a power outage. There is no overload capability for this rating. Ratings are in accordance with ISO-3046/1, BS 5514, AS 2789, and DIN 6271.For limited running time and base load ratings consult the factory. The generator set manufacturer reserves the right to change the design or specifications without notice and without any obligation or liability whatsoever.



#### **Alternator Data**

Manufacturer	Stamford			
Туре	PMG			
Insulation Class	NEMA H			
Temperature Rise	125°C \$	125°C Standby		
Hertz	60			
RPM	1800			
Amortisseur Windings	Full			
CFM Cooling Required	1308			
Voltage Regulator	MX341 MX321			
Sensing	Single Phase	Three Phase		
Voltage Regulation	1.0%	0.50%		

## **Alternator Data**

Manufacturer	Marathon		
Туре	PMG		
Insulation Class	NEMA N		
Temperature Rise	125°C Standby		
Hertz	60		
RPM	1800		
Amortisseur Windings	Full		
CFM Cooling Required	1208		
Voltage Regulator	DVR2400 PM500		
Sensing	Three Phase Three Phase		
Voltage Regulation	0.25%	0.25%	

#### **Features**

- BS EN 60034, BS5000, VDE 0530, NEMA MG1-32, IEC34, CSA C22.2-100, and AS1359 complaint
- · IP23 enclosure
- Dynamically balanced to exceed BS6861:Part 1 Grade 2.5 vibration standard
- · Quality assurance to BS EN ISO 9001
- Self-ventilated and Drip proof construction
- · Two-thirds pitch stator and skewed rotor
- · Heavy duty bearings
- · Fully guarded
- Overexcitation protection
- Under frequency protection
- Analog input
- · Overvoltage protection
- Paralleling compatible

#### **Features**

- NEMA MG1-32, BS5000, and IEC 34-1 compliant; CE & CSA Certified and UL Listed
- Self-ventilated and drip proof construction
- Two-thirds pitch stator and skewed rotor
- · Wet wound, epoxied field windings
- · Designed to withstand overspeeds of up to 125%
- · Hybrid analog/digital voltage regulator
- · Under frequency protection
- · Under frequency indication light
- · Less than one cycle response time
- Over excitation protection
- Over excitation indication light
- · Easy access front-panel adjustments
- · Over voltage protection shutdown

#### **Control Panels**



#### DeepSea 7310 MKII

Simultaneous Use of RS232 & RS485 Modbus RTU Support Fully Configurable Using USB, RS232 & RS485 IP65 Rating

6 Programmable Inputs & 8 Outputs UL & cUL Listed and CE Certified



#### **Basler DGC2020**

SAE J1939 Engine ECU Communications
4 Programmable Inputs & 10 Outputs
Modbus Communications With RS485
UL Recognized, CSA & CE Certified
IP 54 Front Panel Rating
NFPA 110 Level 1 Compatible
Manual Override Keyswitch
DGC2020HD Variant Available



#### **Taylor Analog**

Automatic CANBUS Engine Control Gauge Zeroing on Shutdown Auto-Off-Manual Control Switch Oil Pressure, Water Temperature, Battery Voltage and RPM Gauges AC Voltage, Frequency, Percent of Load, and Run-Time Metering LED Status Lights



# Warranty

2 Year Standard

5 Year Comprehensive

### Standard Features:

Heavy Duty Steel Base

Vibration Isolators

Oil Drain Valve with Extension

Coolant Drain Kit

High Ambient Unit Mounted Radiator

Battery Charger

**Block Heater** 

**Factory Powder Coating** 

**Factory Load Test** 

Owner's Manual

# **Controller Options**

DGC2020HD Controller

Fiber Optic Ethernet (DGC2020HD)

RS-232 Port & Generator Protection (DGC2020)

Flush or Surface Mount Remote Annunciator

Remote Mount Break Glass E-Stop Switch

# **Miscellaneous Options:**

Generator Strip Heater

Spring Isolators

Line Circuit Breaker

Pad Type Battery Heater

Battery Heater Blanket

Oil Pan Heater

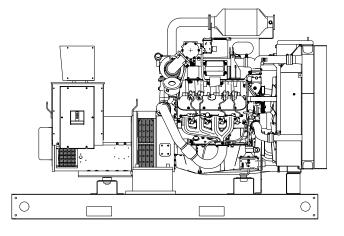
# **Open Unit**

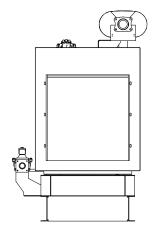
#### Options:

- · Radiator Duct Flange
- Flex Exhaust
- Critical Silencer

Overall Size: 98"L x 40"W x 67"H Approximate Weight: 3,100 lbs.

Note: Dimensions and weights reflect standard open unit with no options and are subject to change.





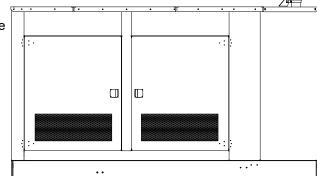
#### Standard Enclosed Unit

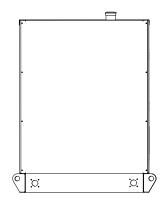
#### Options:

- Sound Attenuated Enclosure
- · Load Center, Lights & GFI Receptacle

Overall Size: 128"L x 54"W x 75"H Approximate Weight: 4,600 lbs.

Note: Dimensions and weights reflect standard enclosed unit with no options and are subject to change.





Note: The above drawings are provided for reference only and should not be used for planning installation.

Contact your local distributor for more information.