TD500





EPA Certified / Stationary Emergency

OUTPUT POWER OPTIONS			STANDBY RATING		sKVA		
Make	Voltage	Alternator	Phase	Hertz	kW/kVA	Amps	30% Voltage Dip
Stamford	600	HCI534E17	3	60	500/625	602	1670
	277/480	HCI534E311	3	60	500/625	753	2035
	120/208	HCI534E311	3	60	500/625	1737	1580
	120/240	HCI534E311	3	60	500/625	1505	1580
	120/240	HCI534E311	1	60	273/273	1138	1060
Marathon	600	572RSS4270	3	60	500/625	602	1040
	277/480	572RSL4029	3	60	500/625	753	2180
	120/208	572RSL4029	3	60	500/625	1737	1625
	120/240	572RSL4029	3	60	500/625	1505	1625
	120/240	572RSL4029	1	60	308/308	1283	480
Marathon	277/480	572RSL4031	3	60	500/625	753	2180
	120/208	572RSL4031	3	60	500/625	1737	1640
	120/240	572RSL4031	3	60	500/625	1505	1640
	120/240	572RSL4031	1	60	330/330	1375	530



Engine Data

Perkins	
2506D-E15TAG3	
Turbocharged	
2	
Air-to-Air	
Vertical Inline, 4-Cycle	
1-5-3-6-2-4	
15.20 (927.56)	
137.0 (5.4)	
171.0 (6.7)	
16.3:1	
366.1 (2524.0)	
727.62	
1800	
Isochronous	
±0.25%	

Engine Liquid Capacity

Oil System: qt. (L)	63.4 (60.0)
Cooling Capacity: gal (L)	15.3 (58.0)

Engine Electrical

Electric Volts: DC	24	
Cold Cranking Amps	1100	
Battery(s) Required	2	

Fuel System

Fuel Injection Type	MEUI	
Fuel Pump Rate: gal/hr (L/hr)	120.7 (457.0)	
Max Suction Head: ft (m)	9.84 (3.00)	
Max Pressure Head: ft (m)	13.12 (4.00)	
Recommended Fuel	Low Sulfur Diesel	

Air Requirements

Air Filter(s) Type	Dry	
Combustion Air Flow: CFM (m³/min) 1483.0 (42		
Maximum Air Intake Restriction		
Clean: in. H₂O (kPa)	14.9 (3.7)	
rty: in. H₂O (kPa) 24.89 (6.20		
Radiator Air Flow: CFM (m³/min)	29,028.7 (822.0)	

Exhaust System

Gas Temperature: °F (°C)	1022 (550)
Gas Flow: CFM (m³/min)	3955 (112)
Max Back Pressure: in. H₂O (kPa)	27.3 (6.8)
Exhaust Outlet Size: in. (mm)	5.00 (127.00)

Sound Level

Open Unit Without Exhaust: dBA 3.2 ft (1M)	105.2
--------------------------------------------	-------

Filters and Quantity

Air Cleaner Quantity	1
Oil Filter(s) Quantity	1
Fuel Filter(s) Quantity	2

Fuel Consumption

At 100% of Power Rating: gal/hr (L/hr)	34.87 (132.00)
At 75% of Power Rating: gal/hr (L/hr)	N/A
At 50% of Power Rating: gal/hr (L/hr)	N/A
At 25% of Power Rating: gal/hr (L/hr)	N/A

Cooling System

Rejection to Charge Cooler: kW (BTUM)	124.0 (7051.8)
Rejection to Coolant & Oil: kW (BTUM)	190.0 (10,805.0)
Coolant Flow: gal/min (L/min)	114.1 (432.0)

GENERAL GUIDELINES FOR DERATION: Altitude: Derate 0.5% per 100m (328 ft.) Elevation above 1000m (3279 ft.) Temperature: Derate 1.0% per 10°C (18°F) temperature above 25°C (77°F)

RATINGS: All three-phase units are rated at 0.8 power factor. All single-phase units are rated at 1.0 power factor.

125° RATINGS: 125° apply to installations served by a reliable utility source. The standby rating is applicable to varying loads for the duration of a power outage. There is no overload capability for this rating. Ratings are in accordance with ISO-3046/1, BS 5514, AS 2789, and DIN 6271.For limited running time and base load ratings consult the factory. The generator set manufacturer reserves the right to change the design or specifications without notice and without any obligation or liability whatsoever.



Alternator Data

Manufacturer	Stamford	
Туре	PMG	
Insulation Class	NEN	ИА Н
Temperature Rise	125°C Standby	
Hertz	60	
RPM	1800	
Amortisseur Windings	Full	
CFM Cooling Required	2780	
Voltage Regulator	MX341	MX321
Sensing	Single Phase	Three Phase
Voltage Regulation	1.0%	0.50%

Alternator Data

Manufacturer	Marathon	
Туре	PMG	
Insulation Class	NEMA N	
Temperature Rise	125°C Standby	
Hertz	60	
RPM	1800	
Amortisseur Windings	Full	
CFM Cooling Required	1520	
Voltage Regulator	DVR2400	PM500
Sensing	Three Phase	Three Phase
Voltage Regulation	0.25%	0.25%

Features

- BS EN 60034, BS5000, VDE 0530, NEMA MG1-32, IEC34, CSA C22.2-100, and AS1359 complaint
- · IP23 enclosure
- Dynamically balanced to exceed BS6861:Part 1 Grade 2.5 vibration standard
- · Quality assurance to BS EN ISO 9001
- Self-ventilated and Drip proof construction
- · Two-thirds pitch stator and skewed rotor
- · Heavy duty bearings
- · Fully guarded
- Overexcitation protection
- · Under frequency protection
- Analog input
- · Overvoltage protection
- Paralleling compatible

Features

- NEMA MG1-32, BS5000, and IEC 34-1 compliant; CE & CSA Certified and UL Listed
- Self-ventilated and drip proof construction
- · Two-thirds pitch stator and skewed rotor
- · Wet wound, epoxied field windings
- · Designed to withstand overspeeds of up to 125%
- · Hybrid analog/digital voltage regulator
- Under frequency protection
- · Under frequency indication light
- · Less than one cycle response time
- · Over excitation protection
- Over excitation indication light
- · Easy access front-panel adjustments
- · Over voltage protection shutdown

Control Panels



DeepSea 7310 MKII

Simultaneous Use of RS232 & RS485 Modbus RTU Support Fully Configurable Using USB, RS232 & RS485 IP65 Rating

6 Programmable Inputs & 8 Outputs UL & cUL Listed and CE Certified



Basler DGC2020

SAE J1939 Engine ECU Communications
4 Programmable Inputs & 10 Outputs
Modbus Communications With RS485
UL Recognized, CSA & CE Certified
IP 54 Front Panel Rating
NFPA 110 Level 1 Compatible
Manual Override Keyswitch
DGC2020HD Variant Available



Taylor Analog

Automatic CANBUS Engine Control Gauge Zeroing on Shutdown Auto-Off-Manual Control Switch Oil Pressure, Water Temperature, Battery Voltage and RPM Gauges AC Voltage, Frequency, Percent of Load, and Run-Time Metering LED Status Lights



Warranty

2 Year Standard

5 Year Comprehensive

Standard Features:

Heavy Duty Steel Base

Vibration Isolators

Oil Drain Valve with Extension

Coolant Drain Kit

High Ambient Unit Mounted Radiator

Battery Charger

Block Heater

Factory Powder Coating

Factory Load Test

Owner's Manual

Controller Options

DGC2020HD Controller

Fiber Optic Ethernet (DGC2020HD)

RS-232 Port & Generator Protection (DGC2020)

Flush or Surface Mount Remote Annunciator

Remote Mount Break Glass E-Stop Switch

Miscellaneous Options:

Generator Strip Heater

Spring Isolators

Line Circuit Breaker

Pad Type Battery Heater

Battery Heater Blanket

Oil Pan Heater

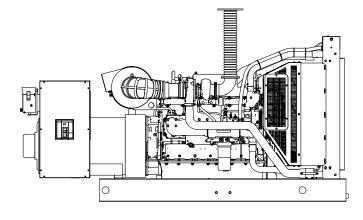
Open Unit

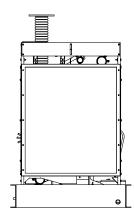
Options:

- · Radiator Duct Flange
- Flex Exhaust
- Critical Silencer
- Sub-Base Fuel Tank

Overall Size: 142"L x 53"W x 84"H Approximate Weight: 8,000 lbs.

Note: Dimensions and weights reflect standard open unit with no options and are subject to change.





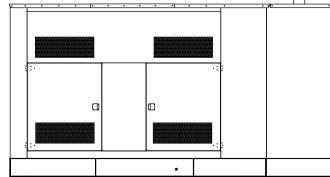
Standard Enclosed Unit


Options:

- Sound Attenuated Enclosure
- · Load Center, Lights & GFI Receptacle
- Sub-Base Fuel Tank

Overall Size: 192"L x 66"W x 102"H Approximate Weight: 10,650 lbs.

Note: Dimensions and weights reflect standard enclosed unit with no options and are subject to change.





Note: The above drawings are provided for reference only and should not be used for planning installation.

Contact your local distributor for more information.