# **TD175**





**EPA Certified / Stationary Emergency** 

0	UTPUT	POWER OPT			STAN RAT	DBY	sKVA
Make	Voltage	Alternator	Phase	Hertz	kW/kVA	Amps	30% Voltage Dip
Stamford	600	UCI274H17	3	60	175/219	211	840
	277/480	UCI274H311	3	60	175/219	263	902
	120/208	UCI274H311	3	60	175/219	608	723
	120/240	UCI274H311	3	60	175/219	527	723
	120/240	UCI274H311	1	60	142/142	592	485
	120/240	UCI274H06	1	60	156/156	650	555
Marathon	600	431PSL6242	3	60	175/219	211	519
	277/480	431CSL6204	3	60	175/219	263	519
	120/208	431CSL6204	3	60	175/219	608	390
	120/240	431CSL6204	3	60	175/219	527	390
	120/240	431CSL6204	1	60	135/135	563	136
	120/240	431PSL6226	1	60	175/175	729	310
Marathon	277/480	431CSL6206	3	60	175/219	263	664
	120/208	431CSL6206	3	60	175/219	608	498
	120/240	431CSL6206	3	60	175/219	527	498
	120/240	431CSL6206	1	60	160/160	667	185



**Engine Data** 

Manufacturer	Perkins	
Model	1106D-E70TAG4	
Aspiration	Turbocharged	
EPA Tier	3	
Charge Air Cooling System	Air-to-Air	
Arrangement	Vertical Inline, 4-Cycle	
Firing Order	1-5-3-6-2-4	
Displacement: L (in.3)	7.01 (427.78)	
Bore: mm (in.)	105.00 (4.13)	
Stroke: mm (in.)	135.00 (5.32)	
Compression Ratio	16.8:1	
BMEP: psi (kPa)	288.80 (1991.20)	
Net Horsepower	267.20	
Rated RPM	1800	
Governor	Isochronous	
Speed Regulation	±0.28%	

**Engine Liquid Capacity** 

Oil System: qt. (L)	18.49 (17.50)	
Cooling Capacity: gal (L)	5.55 (21.00)	

**Engine Electrical** 

Electric Volts: DC	12	
Cold Cranking Amps	925	
Battery(s) Required	1	

**Fuel System** 

Fuel Injection Type	Electronic CRIN2
Fuel Pump Rate: gal/hr (L/hr)	104.61 (396.00)
Max Suction Head: in. H₂O (kPa)	-68.23 (-17.00)
Max Pressure Head: in. H₂O (kPa)	40.13 (10.00)
Recommended Fuel	Low Sulfur Diesel

**Air Requirements** 

Air Filter(s) Type	Dry	
Combustion Air Flow: CFM (m³/min)	543.85 (15.40)	
Maximum Air Intake Restriction		
Clean: in. H₂O (kPa)	16.05 (4.00)	
Dirty: in. H₂O (kPa)	32.11 (8.00)	
Radiator Air Flow: CFM (m³/min)	9963.1 (282.1)	

**Exhaust System** 

Gas Temperature: °F (°C)	948.2 (509.0)	
Gas Flow: CFM (m³/min)	1210.2 (34.2)	
Max Back Pressure: in. H₂O (kPa)	60.20 (15.00)	
Exhaust Outlet Size: in. (mm)	4.56 (115.90)	

# **Sound Level**

Open Unit Without Exhaust: dBA 3.2 ft (1M)	98.8	
--	------	--

**Filters and Quantity** 

Air Cleaner Quantity	1
Oil Filter(s) Quantity	1
Fuel Filter(s) Quantity	2

**Fuel Consumption** 

At 100% of Power Rating: gal/hr (L/hr)	13.79 (52.20)
At 75% of Power Rating: gal/hr (L/hr)	12.76 (48.30)
At 50% of Power Rating: gal/hr (L/hr)	10.25 (38.80)
At 25% of Power Rating: gal/hr (L/hr)	6.23 (23.60)

# **Cooling System**

Rejection to Charge Cooler: kW (BTUM)	36.6 (2081.4)
Rejection to Coolant & Oil: kW (BTUM)	85.0 (4833.9)
Coolant Flow: gal/min (L/min)	44.9 (170.0)

**GENERAL GUIDELINES FOR DERATION:** Altitude: Derate 0.5% per 100m (328 ft.) Elevation above 1000m (3279 ft.) Temperature: Derate 1.0% per 10°C (18°F) temperature above 25°C (77°F)

RATINGS: All three-phase units are rated at 0.8 power factor. All single-phase units are rated at 1.0 power factor.

125° RATINGS: 125° apply to installations served by a reliable utility source. The standby rating is applicable to varying loads for the duration of a power outage. There is no overload capability for this rating. Ratings are in accordance with ISO-3046/1, BS 5514, AS 2789, and DIN 6271.For limited running time and base load ratings consult the factory. The generator set manufacturer reserves the right to change the design or specifications without notice and without any obligation or liability whatsoever.



#### **Alternator Data**

Manufacturer	Stamford	
Туре	PN	ИG
Insulation Class	NEN	ИА H
Temperature Rise	125°C Standby	
Hertz	60	
RPM	1800	
Amortisseur Windings	Full	
CFM Cooling Required	1308	
Voltage Regulator	MX341	MX321
Sensing	Single Phase	Three Phase
Voltage Regulation	1.0%	0.50%

## **Alternator Data**

Manufacturer	Marathon	
Туре	PMG	
Insulation Class	NEMA N	
Temperature Rise	125°C Standby	
Hertz	60	
RPM	1800	
Amortisseur Windings	Full	
CFM Cooling Required	1208	
Voltage Regulator	DVR2400	PM500
Sensing	Three Phase	Three Phase
Voltage Regulation	0.25%	0.25%

#### **Features**

- BS EN 60034, BS5000, VDE 0530, NEMA MG1-32, IEC34, CSA C22.2-100, and AS1359 complaint
- · IP23 enclosure
- Dynamically balanced to exceed BS6861:Part 1 Grade 2.5 vibration standard
- · Quality assurance to BS EN ISO 9001
- Self-ventilated and Drip proof construction
- · Two-thirds pitch stator and skewed rotor
- · Heavy duty bearings
- · Fully guarded
- Overexcitation protection
- Under frequency protection
- Analog input
- · Overvoltage protection
- Paralleling compatible

## **Features**

- NEMA MG1-32, BS5000, and IEC 34-1 compliant; CE & CSA Certified and UL Listed
- Self-ventilated and drip proof construction
- Two-thirds pitch stator and skewed rotor
- · Wet wound, epoxied field windings
- · Designed to withstand overspeeds of up to 125%
- · Hybrid analog/digital voltage regulator
- · Under frequency protection
- · Under frequency indication light
- · Less than one cycle response time
- Over excitation protection
- Over excitation indication light
- · Easy access front-panel adjustments
- · Over voltage protection shutdown

## **Control Panels**



#### DeepSea 7310 MKII

Simultaneous Use of RS232 & RS485 Modbus RTU Support Fully Configurable Using USB, RS232 & RS485 IP65 Rating

6 Programmable Inputs & 8 Outputs UL & cUL Listed and CE Certified



#### **Basler DGC2020**

SAE J1939 Engine ECU Communications
4 Programmable Inputs & 10 Outputs
Modbus Communications With RS485
UL Recognized, CSA & CE Certified
IP 54 Front Panel Rating
NFPA 110 Level 1 Compatible
Manual Override Keyswitch
DGC2020HD Variant Available



#### **Taylor Analog**

Automatic CANBUS Engine Control Gauge Zeroing on Shutdown Auto-Off-Manual Control Switch Oil Pressure, Water Temperature, Battery Voltage and RPM Gauges AC Voltage, Frequency, Percent of Load, and Run-Time Metering LED Status Lights



# Warranty

2 Year Standard

5 Year Comprehensive

## Standard Features:

Heavy Duty Steel Base

Vibration Isolators

Oil Drain Valve with Extension

Coolant Drain Kit

High Ambient Unit Mounted Radiator

**Battery Charger** 

**Block Heater** 

**Factory Powder Coating** 

**Factory Load Test** 

Owner's Manual

# **Controller Options**

DGC2020HD Controller

Fiber Optic Ethernet (DGC2020HD)

RS-232 Port & Generator Protection (DGC2020)

Flush or Surface Mount Remote Annunciator

Remote Mount Break Glass E-Stop Switch

# **Miscellaneous Options:**

Generator Strip Heater

Spring Isolators

Line Circuit Breaker

Pad Type Battery Heater

**Battery Heater Blanket** 

Oil Pan Heater

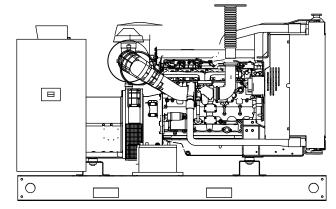
# **Open Unit**

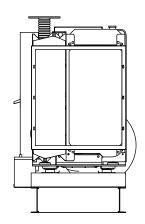
## Options:

- · Radiator Duct Flange
- Flex Exhaust
- Critical Silencer
- Sub-Base Fuel Tank

Overall Size: 98"L x 35"W x 62"H Approximate Weight: 3,500 lbs.

Note: Dimensions and weights reflect standard open unit with no options and are subject to change.





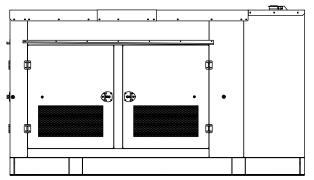
## Standard Enclosed Unit

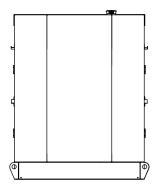
### Options:

- Sound Attenuated Enclosure
- · Load Center, Lights & GFI Receptacle
- Sub-Base Fuel Tank

Overall Size: 136"L x 60"W x 68"H Approximate Weight: 5,500 lbs.

Note: Dimensions and weights reflect standard enclosed unit with no options and are subject to change.





Note: The above drawings are provided for reference only and should not be used for planning installation. Contact your local distributor for more information.