# **TD1000**



**EPA Certified / Stationary Emergency** 

OUTPUT POWER OPTIONS			STANDBY RATING		sKVA		
Make	Voltage	Alternator	Phase	Hertz	kW/kVA	Amps	30% Voltage Dip
Stamford	600	S6L1D-F07	3	60	1000/1250	1204	2750
	277/480	S6L1D-F311	3	60	1000/1250	1505	3550
	120/208	S6L1D-F311	3	60	1000/1250	3474	2650
	120/240	S6L1D-F311	3	60	1000/1250	3011	3550
Marathon	600	741RSS4282	3	60	1000/1250	1204	1550
	277/480	741RSL4045	3	60	1000/1250	1505	3300
	120/208	741RSL4045	3	60	1000/1250	3474	2500
	120/240	741RSL4045	3	60	1000/1250	3011	2500



**Engine Data** 

Manufacturer	Mitsubishi
Model	S12H-Y2PTAW-1
Aspiration	Turbocharged
EPA Tier	2
Charge Air Cooling System	Inter-Cooler
Arrangement	V-12, 4-Cycle
Displacement: L (in.³)	37.11 (2265)
Bore: mm (in.)	150.00 (5.91)
Stroke: mm (in.)	175.00 (6.89)
Compression Ratio	14.5:1
BMEP: psi (kPa)	297.0 (2047.7)
Horsepower	1474
Rated RPM 1800	
Governor	Isochronous
Speed Regulation	±0.25%

**Engine Liquid Capacity** 

Oil System: qt. (L)	211.3 (200.0)	
Cooling Capacity: gal (L)	26.4 (100.0)	

**Engine Electrical** 

Electric Volts: DC	24
Cold Cranking Amps	1100
Battery(s) Required	4

**Fuel System** 

Fuel Injection Type	Mitsubishi
Max Suction Head: in. H <sub>2</sub> O (kPa)	40.83 (20.16)
Recommended Fuel	Low Sulfur Diesel

# **Air Requirements**

Air Filter(s) Type	Dry	
Combustion Air Flow: CFM (m³/min)	3,602 (102)	
Maximum Air Intake Restriction		
Clean: in. H₂O (kPa)	15.70 (3.91)	
Dirty: in. H₂O (kPa)	25.00 (6.23)	
Radiator Air Flow: CFM (m³/min)	42,166 (1194)	

# **Exhaust System**

Gas Flow: CFM (m³/min)	9,534 (270)
Max Back Pressure: in. H₂O (kPa)	23.60 (5.88)

## **Sound Level**

	Open Unit	Without Exhaust: dBA 3.2 ft (1M)	113
--	-----------	----------------------------------	-----

# **Filters and Quantity**

Air Cleaner Quantity	2
Oil Filter(s) Quantity	2
Fuel Filter(s) Quantity	2

# **Fuel Consumption**

At 100% of Power Rating: gal/hr (L/hr)	75.0 (284.0)
At 75% of Power Rating: gal/hr (L/hr)	59.7 (226.0)
At 50% of Power Rating: gal/hr (L/hr)	39.9 (151.0)
At 25% of Power Rating: gal/hr (L/hr)	21.4 (81.0)

# **Cooling System**

Heat Rejection to Air Cooler: kW (BTUM)	328 (18,633)
Heat Rejection to Coolant: kW (BTUM)	417 (23,715)
Heat Rejection to Ambient: kW (BTUM)	89 (5,082)
Coolant Flow: gal/min (L/min)	383 (1450)

**GENERAL GUIDELINES FOR DERATION:** Altitude: Derate 0.5% per 100m (328 ft.) Elevation above 1000m (3279 ft.) Temperature: Derate 1.0% per 10°C (18°F) temperature above 25°C (77°F)

RATINGS: All three-phase units are rated at 0.8 power factor. All single-phase units are rated at 1.0 power factor.

125° RATINGS: 125° apply to installations served by a reliable utility source. The standby rating is applicable to varying loads for the duration of a power outage. There is no overload capability for this rating. Ratings are in accordance with ISO-3046/1, BS 5514, AS 2789, and DIN 6271.For limited running time and base load ratings consult the factory. The generator set manufacturer reserves the right to change the design or specifications without notice and without any obligation or liability whatsoever.



#### **Alternator Data**

Manufacturer	Stamford			
Туре	PN	/IG		
Insulation Class	NEN	ИА Н		
Temperature Rise	125°C \$	125°C Standby		
Hertz	60			
RPM	1800			
Amortisseur Windings	Full			
CFM Cooling Required	4156			
Voltage Regulator	MX341	MX321		
Sensing	Single Phase	Three Phase		
Voltage Regulation	1.0%	0.50%		

## **Alternator Data**

Manufacturer	Marathon	
Туре	PMG	
Insulation Class	NEMA N	
Temperature Rise	125°C Standby	
Hertz	60	
RPM	1800	
Amortisseur Windings	Full	
CFM Cooling Required	3505	
Voltage Regulator	DVR2400	PM500
Sensing	Three Phase	Three Phase
Voltage Regulation	0.25%	0.25%

#### **Features**

- BS EN 60034, BS5000, VDE 0530, NEMA MG1-32, IEC34, CSA C22.2-100, and AS1359 complaint
- · IP23 enclosure
- Dynamically balanced to exceed BS6861:Part 1 Grade 2.5 vibration standard
- · Quality assurance to BS EN ISO 9001
- Self-ventilated and Drip proof construction
- · Two-thirds pitch stator and skewed rotor
- · Heavy duty bearings
- · Fully guarded
- Overexcitation protection
- Under frequency protection
- Analog input
- · Overvoltage protection
- Paralleling compatible

## **Features**

- NEMA MG1-32, BS5000, and IEC 34-1 compliant; CE & CSA Certified and UL Listed
- Self-ventilated and drip proof construction
- Two-thirds pitch stator and skewed rotor
- Wet wound, epoxied field windings
- · Designed to withstand overspeeds of up to 125%
- · Hybrid analog/digital voltage regulator
- Under frequency protection
- · Under frequency indication light
- · Less than one cycle response time
- Over excitation protection
- Over excitation indication light
- · Easy access front-panel adjustments
- · Over voltage protection shutdown

## **Control Panels**



#### DeepSea 7310 MKII

Simultaneous Use of RS232 & RS485 Modbus RTU Support Fully Configurable Using USB, RS232 & RS485 IP65 Rating

6 Programmable Inputs & 8 Outputs UL & cUL Listed and CE Certified



#### **Basler DGC2020**

SAE J1939 Engine ECU Communications
4 Programmable Inputs & 10 Outputs
Modbus Communications With RS485
UL Recognized, CSA & CE Certified
IP 54 Front Panel Rating
NFPA 110 Level 1 Compatible
Manual Override Keyswitch
DGC2020HD Variant Available



#### **Taylor Analog**

Automatic CANBUS Engine Control Gauge Zeroing on Shutdown Auto-Off-Manual Control Switch Oil Pressure, Water Temperature, Battery Voltage and RPM Gauges AC Voltage, Frequency, Percent of Load, and Run-Time Metering LED Status Lights



# Warranty

2 Year Standard

5 Year Comprehensive

## **Standard Features:**

Heavy Duty Steel Base

Vibration Isolators

Oil Drain Valve with Extension

Coolant Drain Kit

High Ambient Unit Mounted Radiator

Battery Charger

**Block Heater** 

Factory Powder Coating

**Factory Load Test** 

Owner's Manual

## **Controller Options**

DGC2020HD Controller

Fiber Optic Ethernet (DGC2020HD)

RS-232 Port & Generator Protection (DGC2020)

Flush or Surface Mount Remote Annunciator

Remote Mount Break Glass E-Stop Switch

# **Miscellaneous Options:**

Generator Strip Heater

Pad Type Battery Heater

Spring Isolators

**Battery Heater Blanket** 

Line Circuit Breaker

Oil Pan Heater

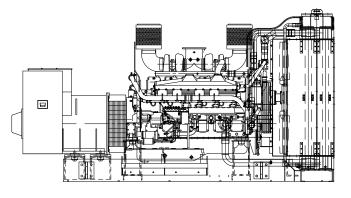
# **Open Unit**

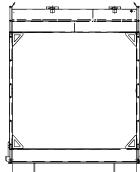
### Options:

- · Radiator Duct Flange
- Critical Silencer
- Sub-Base Fuel Tank

Overall Size: 174"L x 80"W x 100"H Approximate Weight: 22,100 lbs.

Note: Dimensions and weights reflect standard open unit with no options and are subject to change.

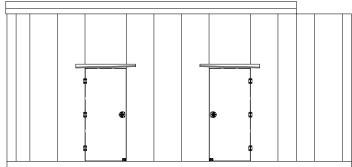


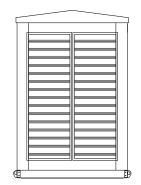


## Standard Enclosed Unit

## Options:

- Sound Attenuated Enclosure
- · Load Center, Lights & GFI Receptacle
- Sub-Base Fuel Tank





Note: The above drawings are provided for reference only and should not be used for planning installation.

Contact your local distributor for more information.